

Description

RKB is a range of straight flow in-line centrifugal duct fans designed for rectangular ducts. They are compact, high capacity fans which operate quietly and can be fitted in any position.RKB fans have backward curved impellers and are designed to cope with high pressure and long duct. The fans have a rigid housing made from galvanised steel. They are moisture proof and approved for use in outdoor environments. The motors are maintenance free and protected from overheating by thermo contacts. The impellers only require occasional cleaning. This cleaning is made easy with the RKBrsquo;s swing out design. All fans are supplied fully wired and ready to fit in a sealed installation unit. The fans are not intended for transporting grinding dust, soot or similar. RKB fans come in 25 sizes.



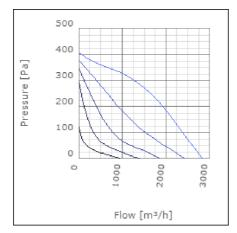
Technical data

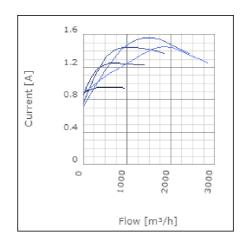
Parameter	Value	Unit
Voltage	230	V
Phase	1	~
Frequency	50	Hz
Power	0.32	kW
Current	1.46	Α
R.p.m.	22	r/s
Max. temperature of transported air	60	°C
Max. temperature of transported air when speed-controlled	45	°C
Sound pressure level at 3 m	52	dB(A)
Length	642	mm
Width	643	mm
Height	363	mm
Weight	22.5	kg
Enclosure class, motor	44	IP
Insulation class, motor	F	
Capacitor	6	μF
Duct connection	600x300 mm	

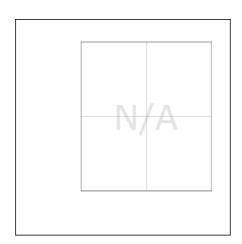
www.ostberg.com Page 1/4

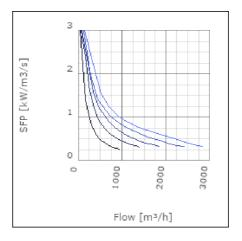


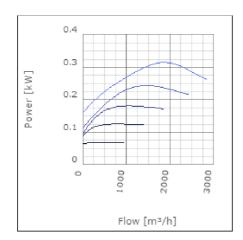
Diagrams

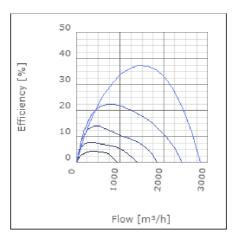








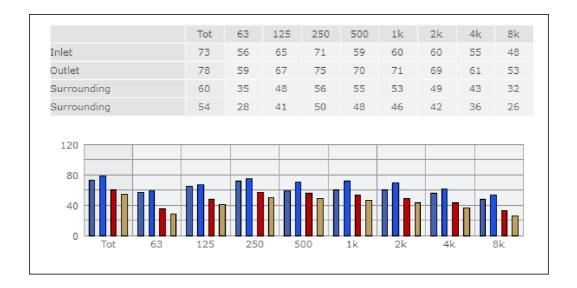




www.ostberg.com Page 2/4



Sound



Parameter

Distance: 3.000

Propagation type: Hemi-spherical

Equivalent absorption 20.00

area:

Checked point Working point

Flow 1492.806m³/h Flow 1493.798m³/h Static pressure 274Pa Static Pressure 274Pa Power 0.3kW Speed 0r/s Current 1.41A Voltage 230V Efficiency 37.398%

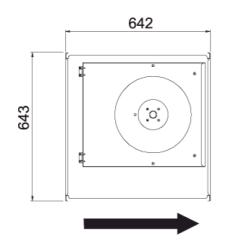
SFP

0kW/m3/s

www.ostberg.com Page 3/4



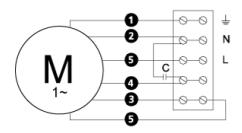
Dimensions





Wiring diagram

4040009



- M = Fan Motor
- M1) = Fan Motor
- (M2) = Fan Moto
- M3 = Rotor Motor
- = Yellow/Green
- 2 = Black
- E) = Blue
- 4 = Brown
- = White (TW)
- 6 = Orange
- 7 = Grey
- 3 = Red
- 9 = Green
- 10= Violet

Accessories

ETFV-94A

FRE 6

VRDE 3

VRS 2,0

VRTE 3

Electrical accessories

FLR 600x300 DS 600x300 LDR 600x300

www.ostberg.com